



Why Now?

How did Racine County reach the point of needing a county sales tax?

COSTS
Historic inflation

01



KEY BUDGET DRIVERS

GROWING COMMUNITY NEEDS

Public safety; Community health and well-being; Courts/judiciary

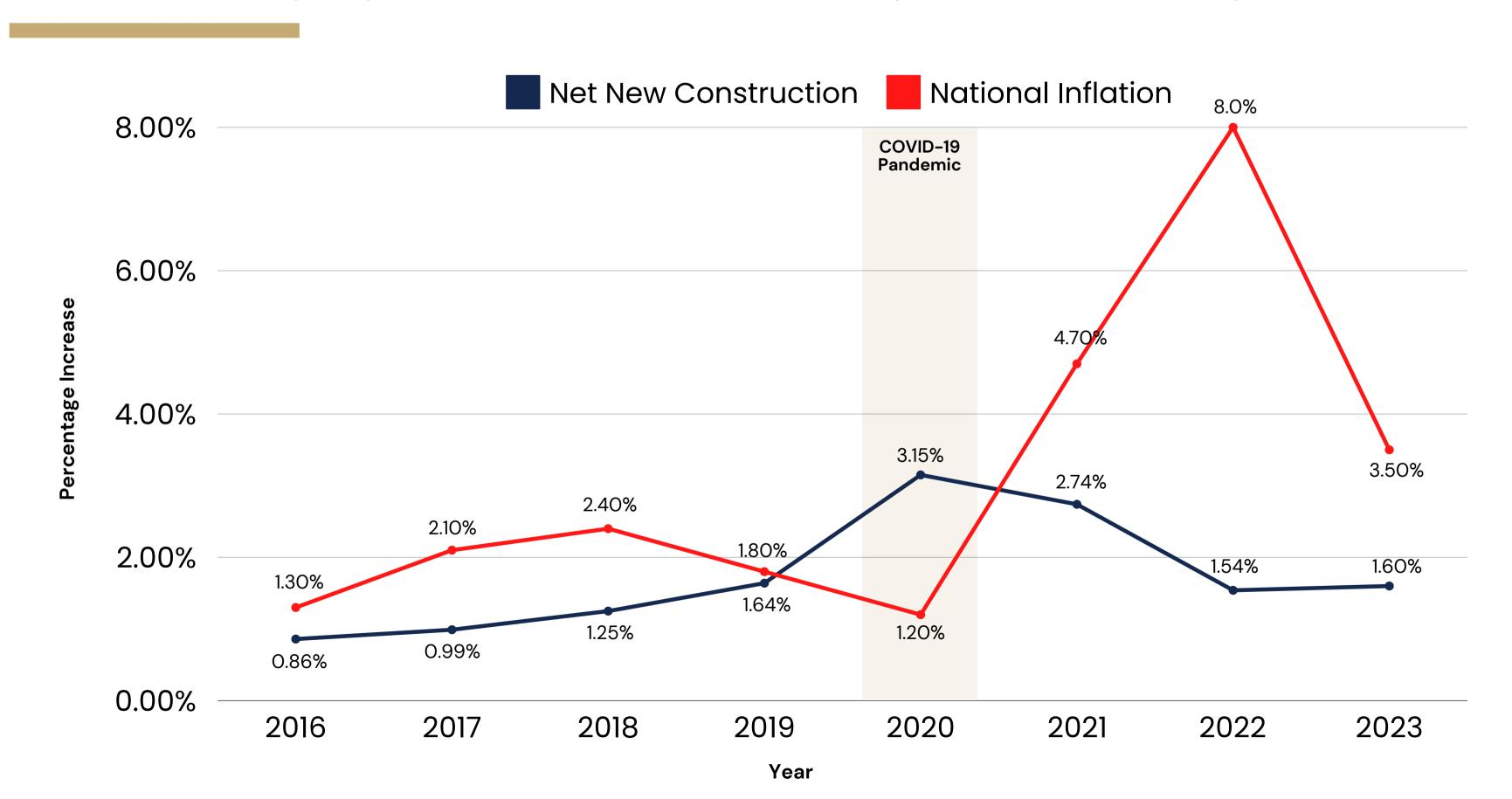
02

REVENUE

Reduced shared revenue; Levy limits

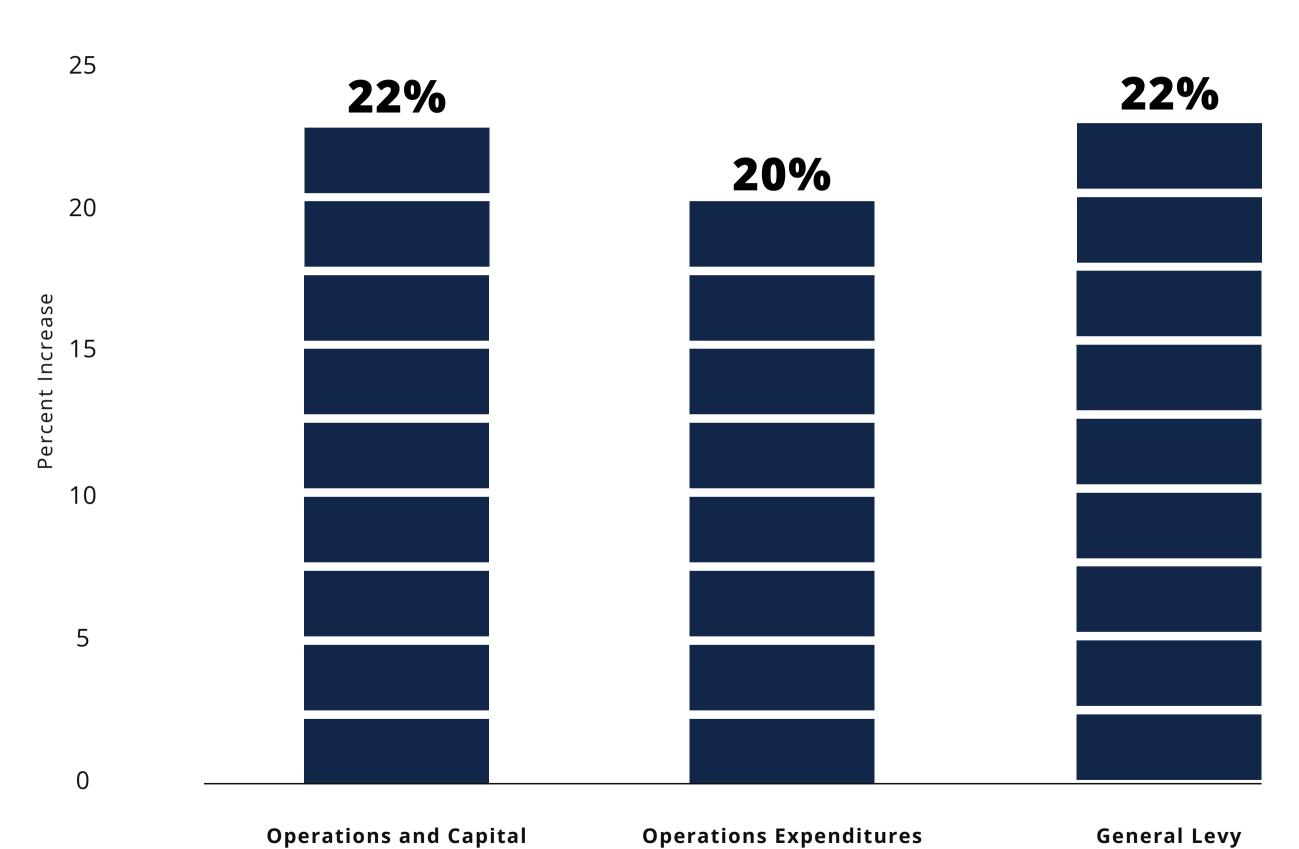
101 INFLATION VS. NET NEW CONSTRUCTION

Inflation consistently outpaces net new construction with exception of 2020 (COVID-19 pandemic)



COUNTY BUDGET VS. INFLATION

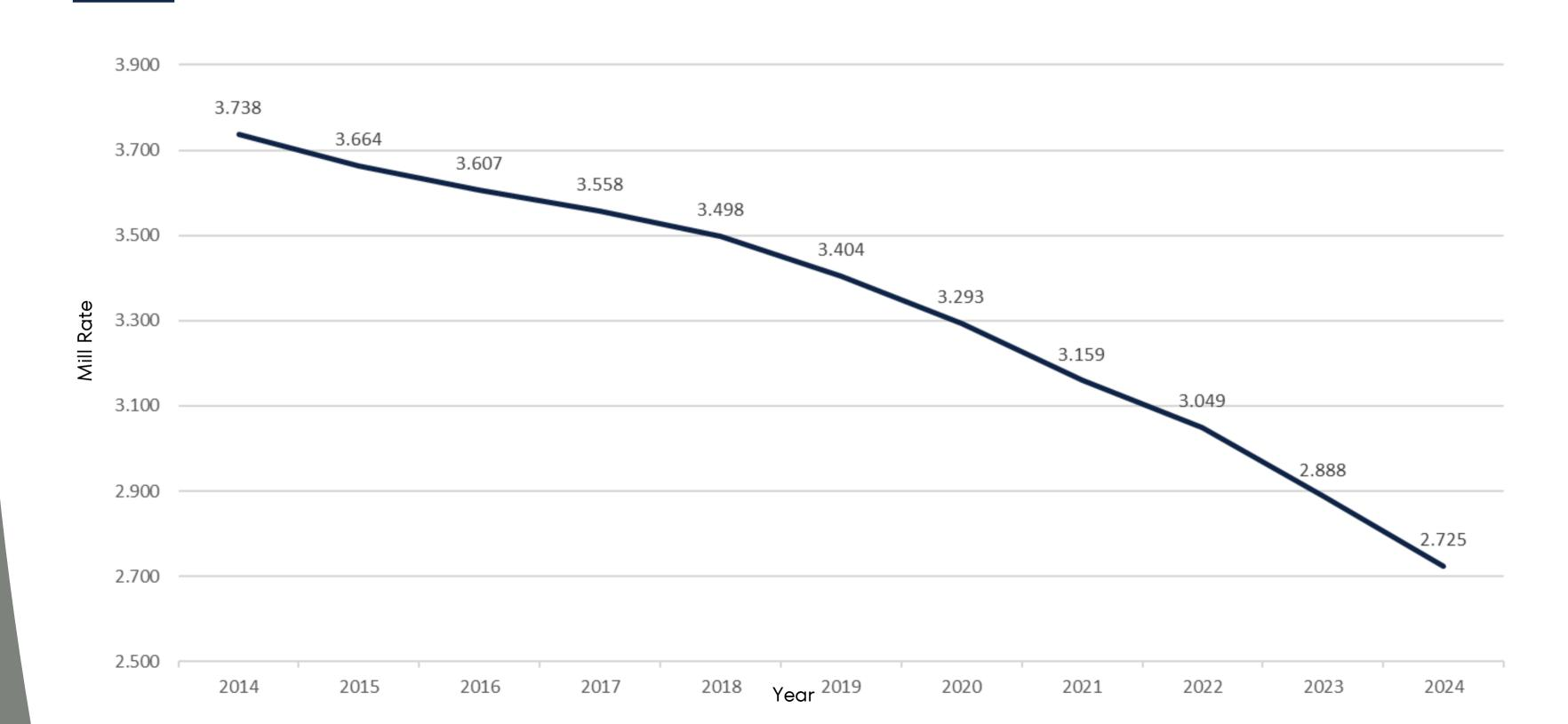




Percentage Increase, 2015 to 2023

02 MILL RATE

11th Straight Year of Reduced Mill Rate





STATE-MANDATED/ESSENTIAL RACINE COUNTY GOVERNMENT SERVICES



















03

GROWING COMMUNITY NEEDS

Public Safety

Violent Crime

Combatting violent crime will always be our priority



Opioid and Fentanyl Crisis

- Nearly 3x increase in fentanyl deaths (2017-2023)
- Fentanyl found in 94% of opioid-related deaths (2023)

911 Dispatch/Radio System

- The emergency radio system is beyond endof-life
- Future system will ensure the reliability for all public safety personnel





Workforce Challenges

- Corrections officers, 911 dispatchers, and deputies have highest staff turnover
- Deputies represent the largest group at retirement age among county staff

03

GROWING COMMUNITY NEEDS

Community Health and Well-Being

Behavioral Health

- 10,000 residents have severe mental health issues
- Suspected suicide attempts are up 13% from 2022 to 2023







Opioid and Fentanyl Crisis

- Suspected drug overdose cases are up 10% from 2022 to 2023
- No residential programs for substance abuse exist within a 40-mile radius of Racine County

Veteran Services

- Severely underfunded veteran services
- Must fulfill promise to serve our veterans

Workforce Challenges

 Licensed clinical social workers and essential services with 24/7 operations are very challenging roles to fill with high level of regional competition

03 G

GROWING COMMUNITY NEEDS

Courts/Judiciary

DA Charges

 The average number of case charges referred to each worker at the District Attorney's Office increased from 256 to 456 (2016-2023)

Court Security Spending

County spending on court security is almost
 \$2M annually due to a lack of state funding

Average Length of Stay, Jail

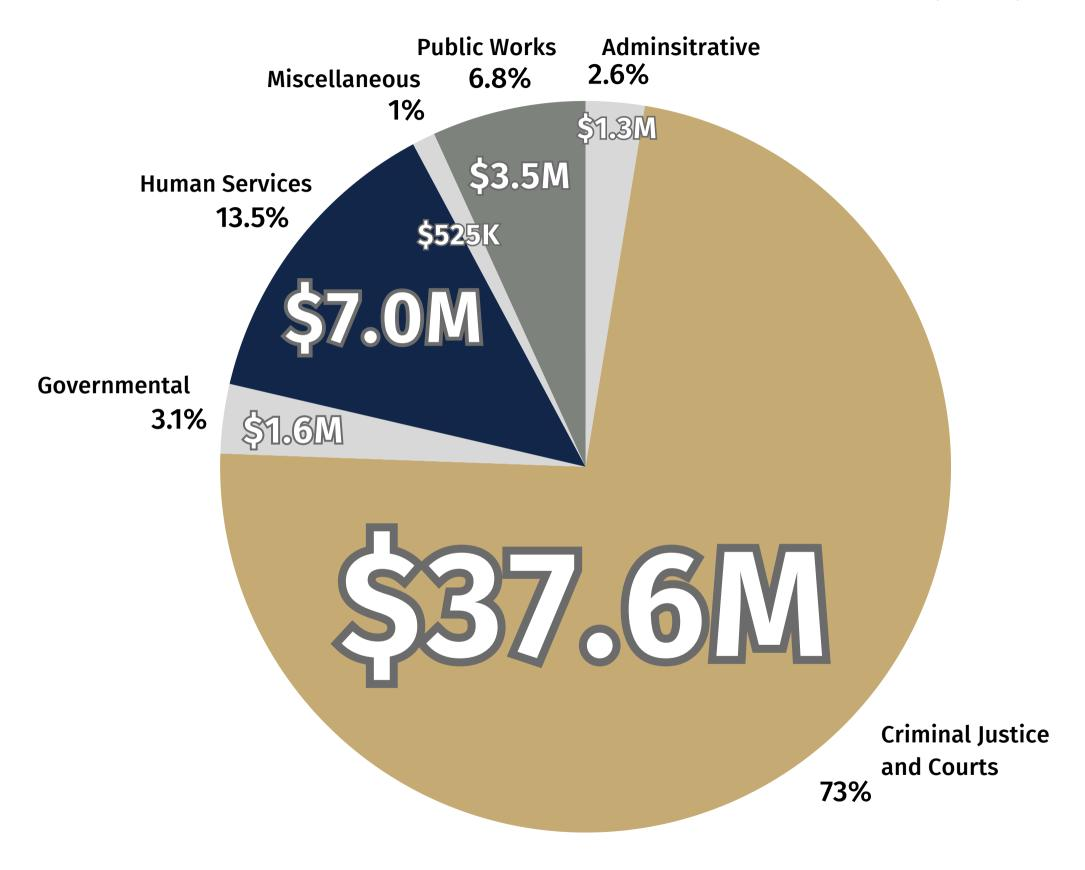
 The average length of stay for men on felony pretrial in Racine County Jail increased from 67 to 117 days (2016-2023)



Workforce Challenges

 Court appointed private attorneys in lieu of public defenders are very costly

DEPARTMENT CATEGORY PORTION OF GENERAL LEVY (2023)

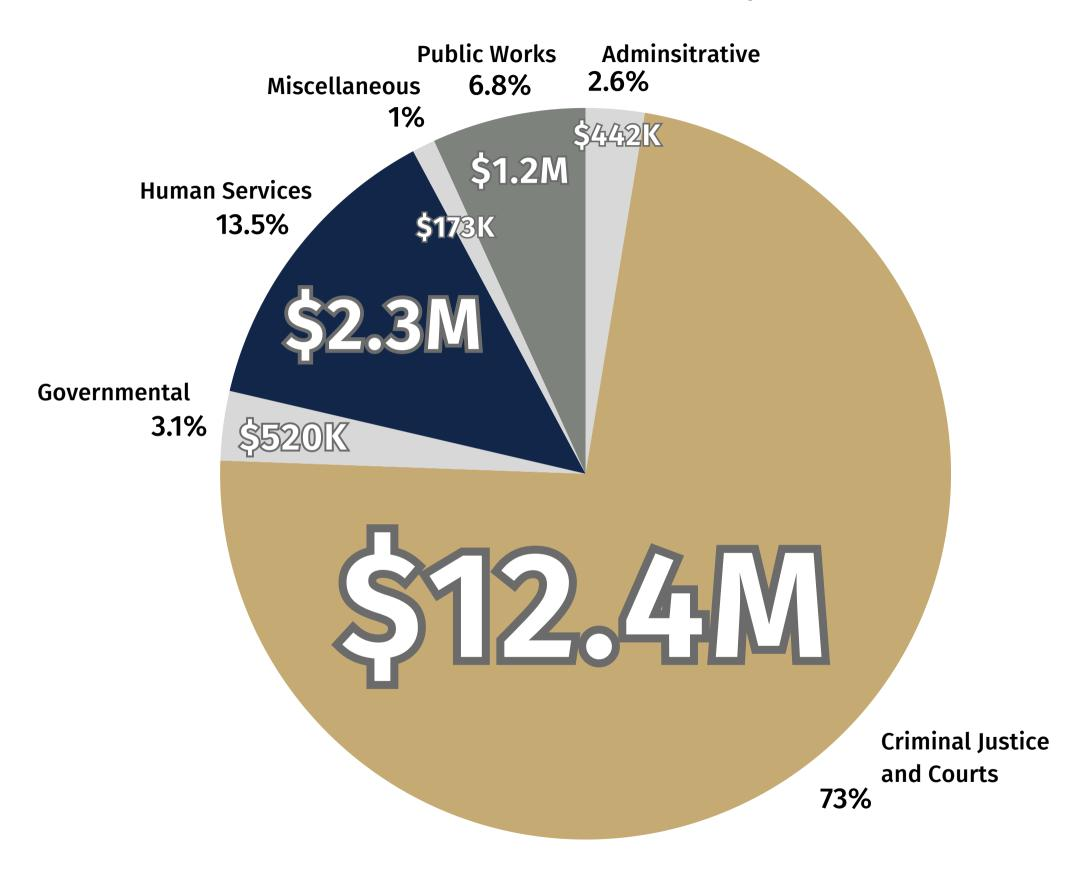


GENERAL LEVY BY DEPARTMENT

\$51.61

Criminal Justice and Courts account for the largest portion of the tax levy, using approximately \$37.6 million, which represents 73% of the entire county general levy.

CUTS BY DEPARTMENT TO MAKE UP \$17M DEFICIT



CUTS NEEDED BY DEPARTMENT

\$171

The following breaks down cuts each department would need to make to cover the current \$17 million gap in the county budget.





Falling Behind

How does not having a county sales tax affect our standing regionally and statewide?

By the Numbers

RACINE VS. SIMILAR COUNTIES

Despite having the largest population, Racine County has the:

- Lowest mill rate
- Least tax levy
- Lowest staffing levels
- AND no county sales tax

County	Population	2024 Mill Rate	2024 Levy	2024 Net New Construction	FTE	2023 Sales Tax
Kenosha	169,151	3.35	\$75,882,414	2.73%	1,086	\$20,411,590
Outagamie	190,705	2.91	\$65,317,152	1.80%	1,214	\$25,774,443
Racine	197,727	2.72	\$60,816,784	1.58%	1,057	_
Rock	163,687	4.09	\$75,500,871	1.48%	1,370	\$19,417,941
Winnebago	171,730	3.84	\$72,628,133	1.04%	1,113	_

ONLY

3 of

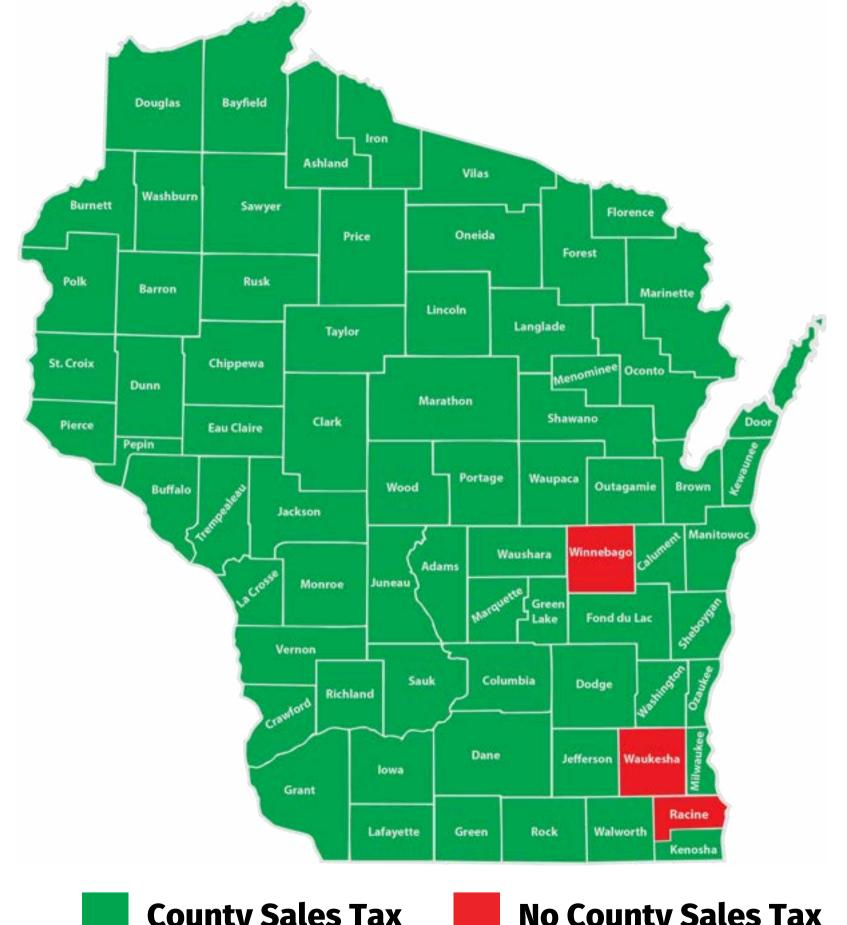
Wisconsin Counties do not have a County sales tax

RACINE, WAUKESHA
AND WINNEBAGO COUNTIES

Who Has a **County Sales Tax?**

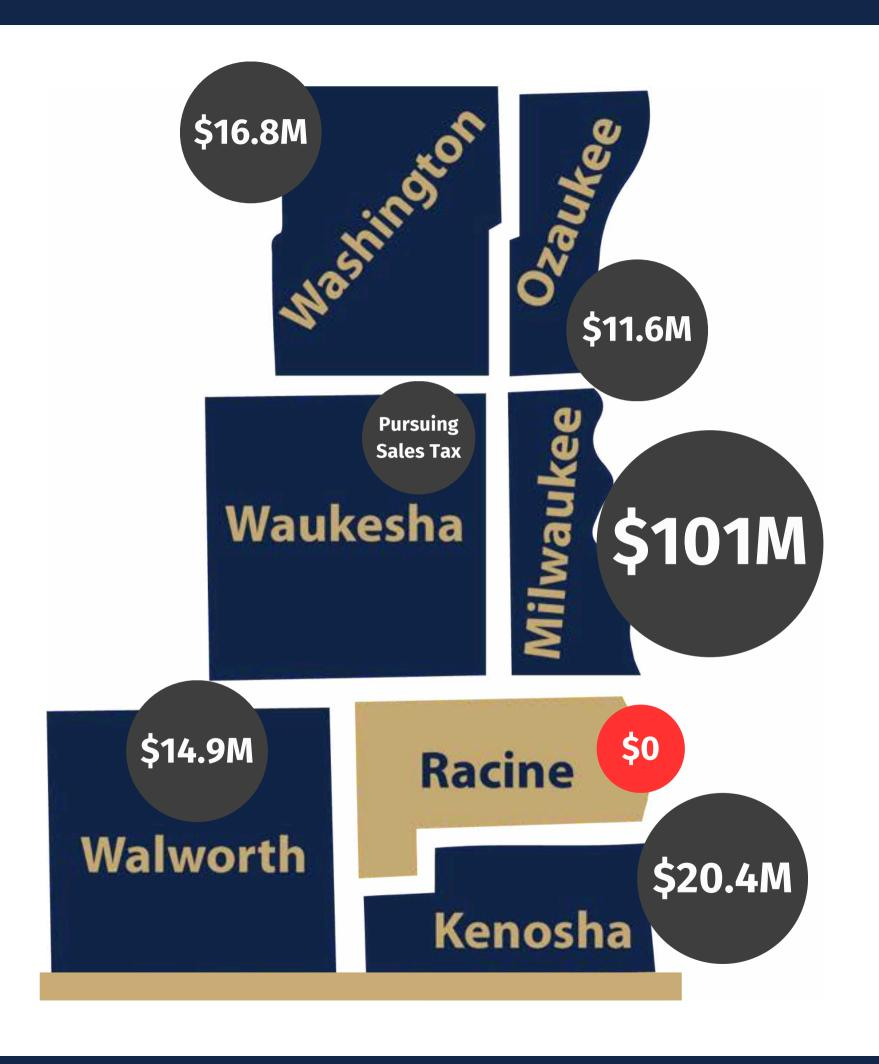
69 out of 72 Wisconsin Counties, or about 96%, have a county sales tax.

96% WI COUNTIES HAVE SALES TAX



County Sales Tax

No County Sales Tax



MISSED OPPORTUNITY

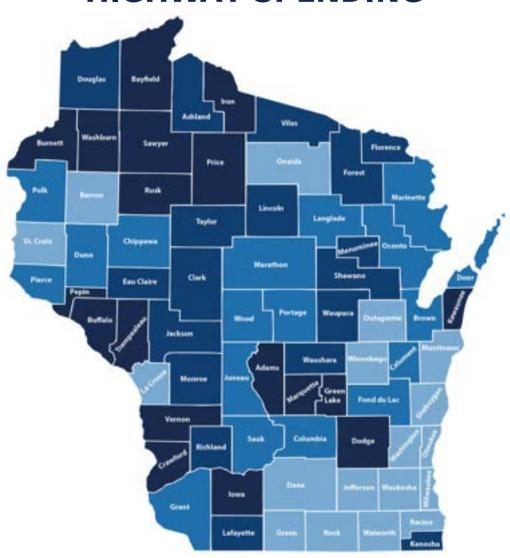
Neighboring counties generate millions in county sales tax each year and will generate even more with recent Milwaukee legislation.

Without similar revenue, we face increased borrowing, higher property taxes, and diminished regional competitiveness.

Source: County Sales Tax Revenue 2023, Wisconsin Department of Revenue

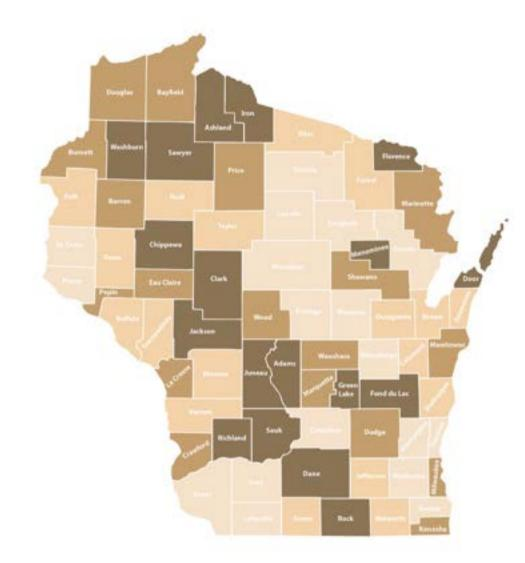
Racine County ranks <u>dead last</u> in highway as well as health and human services spending per capita in the State of Wisconsin

HIGHWAY SPENDING



County	Rank	Spending Per Capita		
Milwaukee	72nd	\$32		
Racine	71st	\$34		
Rock	70th	\$42		

HEALTH AND HUMAN SERVICES SPENDING



County	Rank	Spending Per Capita		
Racine	72nd	\$132		
lowa	71st	\$189		
Ozaukee	70th	\$207		





Overview

What is a county sales tax?



Any county desiring to impose county sales and use taxes under this subchapter may do so by the adoption of an ordinance, stating its purpose and referring to this subchapter. The rate of the tax imposed under this section is 0.5 percent of the sales price or purchase price.

WISCONSIN STATE STATUTE 77.70

COUNTY AND SPECIAL DISTRICT SALES AND USE TAXES

WHAT IS A SALES TAX?

Sales tax is imposed on retailers who make taxable retail sales, licenses, leases, or rentals on tangible personal property, coins and stamps, leased tangible personal property affixed to real property, and certain digital goods.



Clothing



Entertainment



Computers



Boat docking



Office equipment



Cable television



Electricity



Landscaping



Motor, boat, and recreation vehicles



Laundry



Calls and messaging



Rooms and lodging

Source: Wisconsin Department of Revenue

WHAT IS EXEMPT FROM SALES TAX?

The following are some of the taxexempt items in the State of Wisconsin. Additional items may qualify as tax exempt if an exemption certification is given to the seller. Prescription Drugs

Fuel and Electricity*

Medical Equipment

Insurance

Food and Food Ingredients

Manufactured Homes

Motor Vehicle and Alternate Fuel

Water Utilities





Revenue

How much revenue could a county sales tax generate for Racine County?

Douglas Bayfield Iron Ashland Vilas Washburn Sawyer Florence Oneida Price Forest Polk Rusk Barron Marinette Lincoln Langlade Taylor St. Croix Menominee Oconto Chippewa Dunn Marathon Shawano Clark Pierce Eau Claire Pepin Portage Waupaca Outagamie Wood Buffalo Jackson & Manitowoc Winnebago Waushara Adams Juneau Monroe Fond du Lac Vernon Sauk Columbia Dodge Richland Dane Jefferson Waukesha lowa Grant Racine Lafayette Rock Walworth Green

Racine County Ranks



Annual Budget Expenditure and Population Size

Annual Budget Expenditure uses data from the Bureau of Labor Statistics (BLS) to estimate annual consumer spending by county. Population size reflects total number of residents by County.

Source: ESRI (2023)

Taxable Sales 2023 Wisconsin County Revenue 2023 \$7.6B \$38.0M **Brown** \$25.8M \$5.2B Potential **Outagamie** Outagamie Sales Tax \$4.9B \$22.0M Racine Racine Revenue for Racine \$20.4M \$4.1B Kenosha County \$19.4M \$3.9B Rock Rock \$3.4B \$16.8M Washington

Annual Sales Tax

Racine County annual sales tax revenue and taxable sales are estimates. Taxable sales are based on annual sales tax revenue Source: PMA Financial Network Report 2023





Impact

How will a county sales tax impact residents?



Additional cost for a \$2 fast food sandwich

WHAT WILL YOU PAY?

The following illustrates the additional cost on everyday purchases with a new County sales tax (0.5%)



Additional cost for a \$2,000 computer



Additional cost for a \$20 restaurant dinner

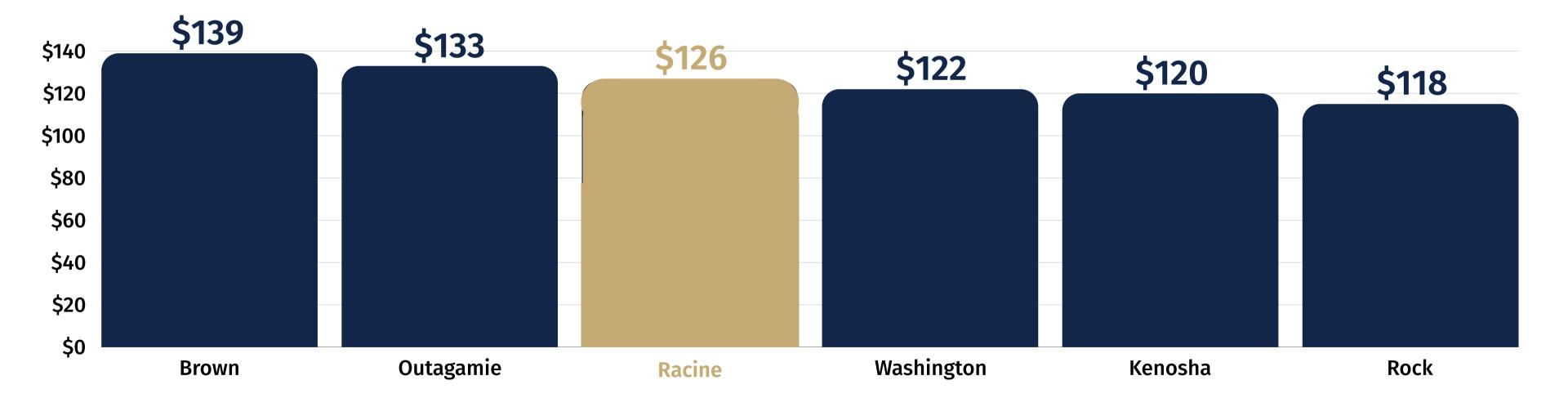


Additional cost for a \$20,000 car

ANNUAL COST PER CAPITA

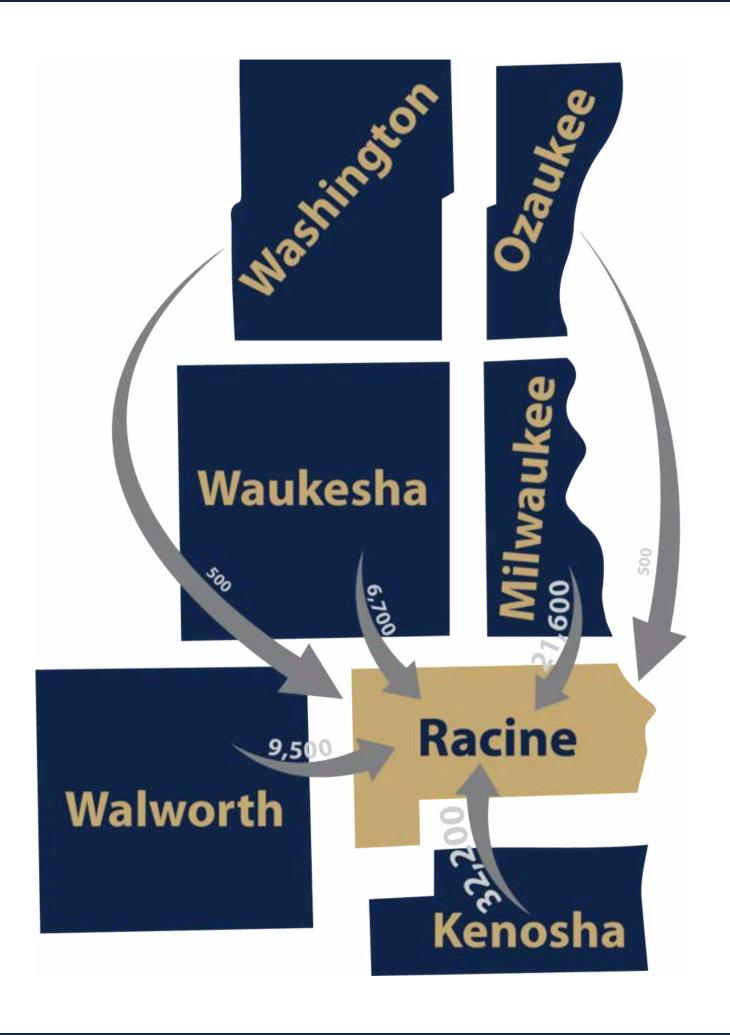
The Bottom Line for Racine County Residents

Below is the annual per-capita cost of a County sales tax in similar communities



Does not account for out-of-county spending

Source: Wisconsin Department of Revenue (2023)



Average Weekday Trips

From Out-of-County to Racine County

Out-of-county households make an estimated 70,000 average weekday trips into Racine County. Out-of-county residents, excluding Waukesha County, already pay a County sales tax in their home county.

Source: Southeastern Wisconsin Regional Planning Commission

20-25%

Estimated Percent of Sales Tax Revenue Generated by Visitors Outside of Racine County

Visitors from outside Racine County contribute approximately 20-25% of the total sales tax revenue each year. Additionally, direct visitor spending in Racine County increased by 17.7% in 2022, reaching \$272 million.



Racine County residents on average pay less than similar counties <u>even with</u> a county sales tax

\$0.35 per day!

County	Average County Property Tax 2023	Average County Sales Tax 2023	Total 2023
Racine	\$762	\$126	\$888
Outagamie	\$854	\$133	\$987
Brown	\$876	\$139	\$1,015
Milwaukee	\$952	\$108	\$1,060
Kenosha	\$955	\$120	\$1,075
Rock	\$1,145	\$118	\$1,263

Source: Racine County Finance Department and Treasurer's Office; Wisconsin Department of Revenue Note: Assumes 2023 average assessed Racine County property value, including personal property, of \$264,505





Investment

How can Racine County use sales tax revenue to improve county services and quality of life?



51% of annual county sales tax revenue will fund property tax relief, while the remaining 49% will support essential county services, property stabilization, and capital.



Racine County must establish a reliable 911 dispatch system, improving coverage and enhancing first responder services for all municipalities.

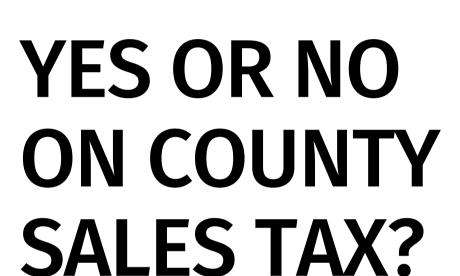
MUNICIPALITY BENEFITS

PUBLIC SAFETY

Replace outdated emergency radio system, providing subsidies to municipalities to purchase new first responder radios

FUTURE PROJECTS

Additional, future projects include infrastructure, economic development, enhanced essential services, and more



The following outlines the pros and cons of voting for or against a county sales tax.



Sales Tax

- Reduces Property Taxes: Forces out-of-county visitors to pay their fair share, with 51% of annual county sales tax revenue going back to local property owners and reducing property taxes.
- Protects Essential Services: Prevents cuts to critical services and employees across 911 dispatch, law enforcement, and mental health care.
- Enhances Financial Stability: Avoids increasing long-term debt and financial instability by providing a steady revenue stream.



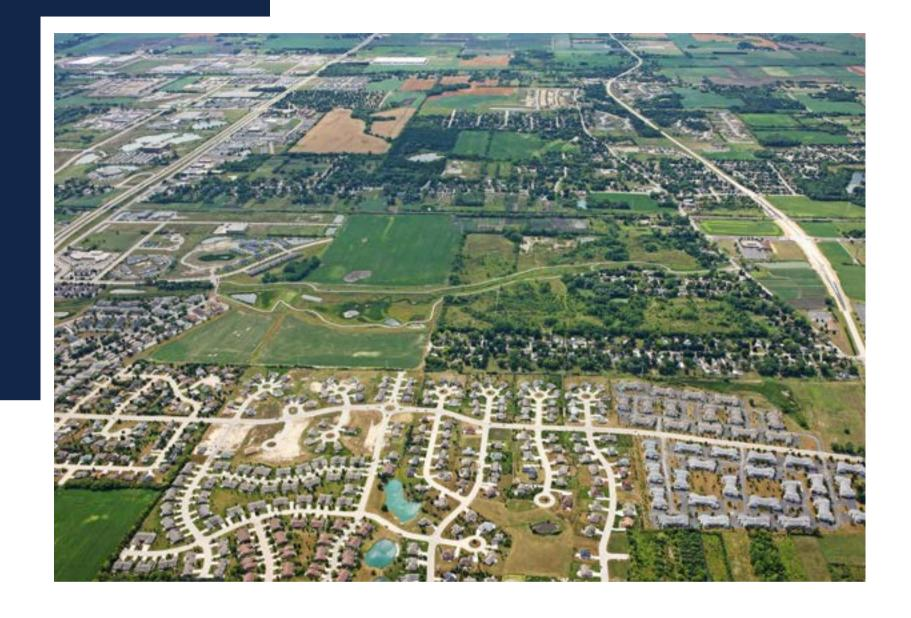
No Sales Tax

- Increases Property Taxes: Without a sales tax, the burden on property owners will increase due to record inflation, dwindling state revenue, and growing community challenges.
- **Cuts Essential Services:** Reduces quality of essential services with employee and service cuts, impacting community safety, public health, and quality of life.
- Increases Debt, Reduces Stability:
 Increases long-term debt and financial instability, raising future costs and further burdening taxpayers.



Thank You

Thank you for helping advance fiscal responsibility for Racine County



Contact

Tom Roanhouse, Interim County Executive Tom Kramer, County Board Chairman

Phone

262-210-3707 262-939-6280

Email Address

thomas.roanhouse@racinecounty.com tom.kramer@racinecounty.com